

paint SURFACE


pPg

.



http://www.http://www.http://www.http://www.http://www.http://www.http://www.http://www.http://www.http://www.h





3

8-10 G

PREPARE your surfaces...

Our Prepare range consists of primers that will help you make the most of every surface in your home. From rusty metal to bare wood and ceramic tiles - you can paint it all. Just remember the key is in the preparation but with Johnstone's experience and expertise we will show you how.





The Transform range of paints will makeover any surface in or outside your home. Available in a variety of finishes from garage floors and doorsteps paints to paints for metals and blackboards. This guide will show you how to use these paints to create magical transformations.





tackle tricky areas...

In any household we can stumble across problem areas such as damp patches or heavy staining that needs to be covered. All of our Johnstone's Speciality products are formulated using our expert knowledge to give the best results for these demanding jobs.

```
Learn more on page 16.
```

A paint for every surface...

100

The Johnstone's Speciality Range provides solutions to those specialist jobs around the house. Every product has been specially developed by the experts at Johnstone's so you know that whatever the problem, tricky surface or makeover project - Johnstone's has the answer.

To make it extra easy for you to find the right product for your job we have split our range into three categories:



your surfaces...

ALLAND, BULL STORE AND ALLAND ALLAND AND ALLAND AND ALLAND AND ALLAND ALLAND

When it comes to painting, preparation is the most important part. It's not the most interesting or exciting part of the process but it really does help you get the best possible finish from your topcoat.

A primer helps the paint stick to the surface and stops it from cracking and peeling, to turn whatever you're preparing into a smooth, uniform surface that's ready for paint.

To make your life a little bit easier, we have 3 primers that will prime nearly any surface between them. So with the Johnstone's

Speciality primers you'll be able to prepare almost anything for painting. Simply choose the most suitable product for your project...

What are you preparing?

- Metal	- Wood	- Everything else!
PRIMER	PRIMER	PRIMER
Anti-Rust Metal Primer	All-Purpose Primer	Any Surface Primer
See page 5	See page 6	 See page 7

Anti-Rust Metal Primer

- Apply to suitably prepared surfaces to stop rust reappearing*
 Use on new metal before any rust can form
- Use indoors or outdoors





* Existing rust or loose paint should be removed. If necessary strip to a bare surface.





PREPARE your surfaces ..



All-Purpose Primer

- Traditional oil-based formula to give your wood the best possible surface for any topcoats
- Can be used on new or previously painted wood
- Perfect for use on all interior and exterior wood or hardboard





Perfectly primed wood in 3 easy steps ...





- 1. Make sure all surfaces are clean, dry and free from grease and loose or flaking material.
- **2.** On previously painted surfaces rub
 - down with a fine waterproof abrasive paper and rinse thoroughly.
- **3.** Apply the product using a brush then leave to dry overnight before coating with a Satin or Gloss finish.

Use on...







Any Surface Primer

- Our advanced technology means you can use this product on almost any surface in your home
- Superb adhesion to a variety of tricky surfaces
- Water based for quick drying so you can get the job done faster
- Use as a primer for all your makeover projects





Use on















* Lightly abrade plastic surfaces before painting. Not recommended for use on windows and doors





transform

any space...

Sometimes we have areas or items in our home where regular emulsion paint just simply isn't enough and we need that little something extra to make them over.

Covering everything from traditional wooden beams to garage floors and metal railings, the Transform products in the Johnstone's Speciality range provide paint for an extra special finish.

What is being transformed?

- Garage door - Railings - Metal furniture - Gates - or another metal surface!	- Radiators	- Black Wood - Metal	- Blackboards	- Garage floors - Interior cement or stone surfaces	- Doorsteps - Bricks - Tiles - Stone
	RADIATORS	MATT		FLOORS	
Paints for metal	Paint for radiators	Matt or satin black paint	Magnetic paint for blackboards	Paint for garage floors	Paint for bricks, tiles and doorsteps
See pages 9&10	See page 11	See page 12	See page 13	See page 14	See page 15

Hammered Effect Paint for Metal

- \star Create a decorative hammered effect on all your metal
- \star Hardwearing finish to stand up to bumps and scrapes
- \star Long lasting protection to stand up to the worst of the weather
- \star For total protection, use after our anti-rust primer*



Use on...







Technical information

* Existing rust or loose paint should be removed. If necessary strip to a bare surface.

Smooth Paint for Metal


- \star Transform your metal surfaces with 4 stunning colours
- \star Hardwearing finish to stand up to bumps and scrapes
- \star Long lasting protection to stand up to the worst of the weather
- \star For total protection use our anti-rust primer*





* Existing rust or loose paint should be removed. If necessary strip to a bare surface.

Use on...



Paint for Radiators

- \star Specially formulated for use on all types of radiators
- \star Quick drying and low odour so you can use your heating after only 4 hours
- \star Non yellowing so your radiators stay white for longer
- * Available in **high gloss** or contemporary **satin** finish




Use on....




Matt and Satin Black

- \star Transform your old wood and metal with a beautiful black finish
- \star Great covering power
- \star No primer required so your transformation can be completed quickly
- \star Use the satin product on your exterior surfaces too





Use on...



Magnetic Blackboard Paint

- \star Make any surface in your home into a magnetic blackboard
- \star Have fun and create spaces to write shopping lists, notes and reminders, or make a creative zone for children to draw
- \star Once you have finished just wipe with a damp cloth for a clean slate




Paint for Garage Floors

 \star Renovate and restore old garage floors with this attractive semi-gloss finish


- * Once done the finished floor will then stand up to repeated cleaning so you can keep your floor looking like new for years to come
- \star Can be used on many interior floors including garages, workshops and utility areas













Paint for Bricks, Tiles and Doorsteps

- \star Transform your doorstep to create the perfect entrance to your home
- \star Attractive matt finish
- \star Protective, long lasting and weather resisting so you can keep that 'just painted' look for longer



Technical information		
Coverage D0m ² per litre	Size available:	
Colour: Matt Red		



14 transform your surfaces ...

tackle tricky areas...

There are some walls that can be particularly hard to paint because they've developed a tricky spot.

After it's been resolved, a previous damp problem can leave behind an unsightly looking area, and there can be some stains that will take many coats of emulsion paint to cover and still bleed through after leaving for some time.

To make sure that these problems are a thing of the past, the Problem Solving products from Johnstone's Speciality have been specially developed to target these areas.

What problem needs resolving?

105ei



Paint to Cover Damp

✔ Great covering power

Specifically formulated to safeguard against damp seeping through the final decoration
 Can be applied direct to damp surfaces

Technical information

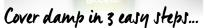
4m²

Colour:

White

Use with













Johnstone's Matt,Silk or

Soft Sheen

Sizes available:

1. Ensure surface is clean, dry and free from loose and flaking material.

2. Apply an even coat of Johnstone's Paint to Cover Damp. Ensure the affected area is covered completely.

3. Apply any Matt, Silk or Soft Sheen Emulsion in the colour of your choice to provide a decorative finish.

Use on...







Paint to Block Stains

✓ Excellent coverage

- ✓ Prevents stains from bleeding through
- ✓ Developed to eliminate stains caused by nicotine, marker pen, wax crayon, graffiti, tannin and bitumen

Technical information

10m²

White

Use with

Colour:



Cover stains in 3 easy steps...



1. Ensure, as far as possible, that the stain is clean, dry and free from dust.



2. Stir well before use and apply Johnstone's Paint to Block Stains by brush or roller. Ensure that an even coat is applied, covering the stain and a surrounding area of 20cm to ensure maximum containment.

3. Apply Johnstone's Matt, Silk or Soft Sheen Emulsion in the colour of your choice to provide a decorative finish

Johnstone's Matt. Silk or


Soft Sheen

Size available:

750 ml

Use on ...





All you need... to get the job done!



With Johnstone's comprehensive paint range, you can choose from a wide range of colours and finishes to create your perfect home.

Walls & Ceilings



□ 13m²



□ 13m²

Kitchen & Emulsion Bathroom □ 13m²

One Coat Colour Vibe Matt 🗆 13m² □ 13m²

Woods & Metal

> Non Drip Gloss □ 14m²

Emulsion

□ 13m

One Coat Quick Dry Gloss Satin □ 10m²

Quick Dry □ 10m² □ 13m²

Gloss 🗆 17m²

Liquid

Eggshell

All Purpose Undercoat 🗆 17m²

Exterior







Smooth

Exterior Gloss

□ coverage square metres per litre

Exterior Undercoat □ 12m²

🗆 15m² 🗖 10m²

Visit our website for more inspiration, handy hints & practical tips, visit www.johnstonespaint.com



facebook.com/johnstonespaints





JOHNSTONE'S Speciality

Product range overview

Product:	Use on:	Colour:	Sizes Available:	Coverage:	Dry Time:
PREPARE	your surfaces				
Anti-Rust Primer	New or rusty metal	Red Oxide	750ml	10m² per litre	14-16 hours
All-Purpose Primer	Wood and Hardboard	White	250ml 750ml	12m²per litre	16-24 hours
Any-Surface Primer	Most problem surfaces	White	250ml 750ml	10m²per litre	4 hours
transform	any space				
Hammered Paint for Metal	New or rusty metal	Black and Silver	750ml	12m²per litre	1 hour
Smooth Paint for Metal	New or rusty metal	Black, Silver, Gold or White	250ml 750ml	10m² per litre	16-24 hours
Paint for Radiators	New or previously painted radiators	White - Gloss or Satin	250ml 750ml	9m²per litre	4 hours
Matt Paint	Wood and Metal	Black	250ml 750ml	16m² per litre	16-24 hours
Satin Paint	Wood and Metal	Black	250ml 750ml	12m²per litre	2-4 hours
Magnetic Paint for Blackboards	Wood, Plaster or Metal	Black	250ml 750ml	12m²per litre	2 hours
Paint for Garage Floors	Concrete, tiles, brickwork, wood and stone surfaces	White, Black, Dark Grey, Dark Green, Tile Red	250ml 750ml 2.5Ltr	10m² per litre	14-16 hours
Paint for Bricks, Tile and Doorsteps	Concrete, stone, brick, paving, unglazed tiles, roof tiles and slate	Matt Red	750ml	10m² per litre	16-24 hours
Problem / Solver	tackle tricky area	J			
Paint to Cover Damp	Plaster, brickwork, cement and stone	White	750ml 2.5Ltr	4m² per litre	14-16 hours
Paint to Block Stains	Plaster & brickwork	White	750ml	10m²per litre	3 hours



PPG Architectural Coatings UK Limited, Huddersfield Road, Birstall, Batley, West Yorkshire, WF17 9XA. 01924 354354. Some stockists may not carry all Johnstone's Speciality tinishes and colours. To avoid disappointment, please consult your stockist prior to travelling. Every effort has been made to accurately reproduce colour but for technical reasons connected with colour reproduction and paint manufacture variations may occur.

Visit our website www.johnstonespaint.com for more inspiration



Whathelle